

INFINITY STORAGE

JAN 2020



Infinity is a modular storage and display system which can be scaled and altered to meet your needs. With glass or solid doors, or open shelving, and a range of unit heights, the narrower depth of Infinity enables you to achieve maximum capacity even in areas where space is at a premium.



FEATURES & DETAILS

UNIT SPECIFICATION (1 - 4 SHELVES)

- 25mm unit tops made from grade E1 melamine faced high density particle board.
- 18mm side and back panels.
- · Units are suitable for box files.
- 25mm shelves.
- All units are supplied with the number of shelves illustrated.
- · Fixed or removable shelves.
- Locking shelf fixings provide extra rigidity and prevent outward bowing of the base units.

NB: A fixed shelf is required for positioning below upper door and above lower doors where full length doors are not used.

You must have a fixed shelf for all cupboards where doors are not full length, otherwise the latch will not have anything to attach to.

DESK HIGH UNITS

- 18mm side and back panels.
- 18mm shelves to accommodate A4 folders.
- · Adjustable feet are supplied.
- · Units are not suitable for box files.

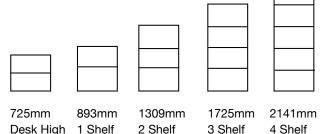
WOOD EFFECT DOORS

- 18mm doors made from grade E1 melamine faced high density particle board.
- Silver effect bow handles.
- Doors are lockable (excluding glass doors).
- Soft closing hinges are available.

GLASS DOORS

- Doors are made from toughened glass to comply with the safety standard BS6206A.
- Silver effect bow handles.
- · Soft closing hinges are available.

UNIT HEIGHTS



1 Shelf

METAL & WOOD FINISHES

QS: Quick Ship

GROUP A: Subject to a longer lead time.

QUICK SHIP

Wood Finishes

BE Beech



WH White

LO Light Oak

GROUP A

The finishes listed left are also available on a longer lead time if required.



Wood finishes are heat, stain and scratch resistant when used for their intended purposes.

Please add the wood suffix to your code when ordering eg: IFBU89S1BI



INDIVIDUAL ITEMS

Infinity has been designed as a versatile, modular storage range to enable you to find your perfect solution.

To create your own design combination, simply choose your base unit, followed by a selection of door options. Additional shelves and soft close hinges are also available.

CREATE YOUR OWN INFINITY UNIT + = =

- Available
- Not Available

INDIVIDUAL ITEMS

BOOKCASES (BASE UNIT)











Desk High 1 Shelf

1 Shelf

2 Shelves

3 Shelves

4 Shelves

Bookcase	W x D x H (mm)	Code	QS	Grp A
Desk High, 1 Shelf	800 x 350 x 725	IFBU72DH	•	•
1 Shelf	800 x 330 x 893	IFBU89S1	•	•
2 Shelves	800 x 330 x 1309	IFBU13S2	•	•
3 Shelves	800 x 330 x 1725	IFBU17S3	•	•
4 Shelves	800 x 330 x 2141	IFBU21S4	•	•

All units are supplied with the number of shelves illustrated.

WOOD EFFECT DOORS















Lower Doors - Desk High, 1, 2, 3 and 4 Shelves

Upper Doors - 1 and 2 Shelves


Wood Effect Doors	W x H (mm) Per door	Code	QS	Grp A
1 Shelf, Desk High Door	395 x 663	IFLD66DH	•	•
1 Shelf, Upper Door	395 x 828	IFUD82S1	•	•
1 Shelf, Lower Door	395 x 828	IFLD82S1	•	•
2 Shelves, Upper Door	395 x 1244	IFUD12S2	•	•
2 Shelves, Lower Door	395 x 1244	IFLD12S2	•	•
3 Shelves, Lower Door	395 x 1660	IFLD16S3	•	•
4 Shelves, Lower Door	395 x 2076	IFLD20S4	•	•

⁴ shelf units must be secured to the wall.



INDIVIDUAL ITEMS





AvailableNot Available

GLASS DOORS

Clear Glass – 1 and 2		$\overline{}$
-----------------------	--	---------------

Opaque Glass - 1 and 2 Shelves

Glass Doors	W x H (mm) Per door	Code	QS	Grp A
1 Shelf, Clear Glass	395 x 828	IFGD82S1CL	•	•
1 Shelf, Opaque Glass	395 x 828	IFGD82S1OP	•	•
2 Shelves, Clear Glass	395 x 1244	IFGD12S2CL	•	•
2 Shelves, Opaque Glass	395 x 1244	IFGD12S2OP	•	•

SHELVES

Shelves	W x H x D (mm)	Description	Code	QS	Grp A
1 Shelf	762 x 306 x 18	For desk high unit	IFDH18SH1	•	•
1 Shelf	762 x 306 x 25	For all units (except Desk High)	IFAC25SH1	•	•
Fixed Shelf	762 x 306 x 25	Required for positioning below upper door and above lower doors where full length doors are not used.	IFAC25FX	•	•

You must have a fixed shelf for all cupboards where doors are not full length, otherwise the latch will not have anything to attach to.

SOFT CLOSE HINGES

Two Pair Pack IFHINGE2 IFHINGE3 IFHINGE3	Description	Code	QS	Grp A
Three Pair Pack IFHINGE3 • •	Two Pair Pack	IFHINGE2	•	•
	Three Pair Pack	IFHINGE3	•	•

HANDLES

We also offer a range of handles to customise the range even further.

Handles	Description	Colour	Code	QS	Grp A
Bow Handles	Pack of 10	Silver	ACBOWS	•	•
Mosaic Handles	Pack of 10	Silver	ACMOSAICS	•	•
Matrix Handles	Pack of 10	Silver	ACMATRIXS	•	•
Oval Handles	Pack of 10	Silver	ACOVALS	•	•

INFINITY COMBINATION UNITS

Infinity is available in a variety of ready-made combinations. A selection of these are displayed below.

Available Not Available

DESK HIGH UNITS





Bookcase Combination 1

Combination	W x D x H (mm)	Description	Code	QS	Grp A
Bookcase	800 x 350 x 725	1 shelf	IFBU72DH	•	•
1	800 x 350 x 725	1 shelf desk high with full wooden doors	IFC172DH	•	•

1 SHELF UNITS





Bookcase

Combination 1

Combination	W x D x H (mm)	Description	Code	QS	Grp A
Bookcase	800 x 330 x 893	1 shelf	IFBU89S1	•	•
1	800 x 330 x 893	1 shelf with full wooden doors	IFC189S1	•	•

2 SHELF UNITS







Combination	W x D x H (mm)	Description	Code	QS	Grp A
Bookcase	800 x 330 x 1309	2 shelves	IFBU13S2	•	•
1	800 x 330 x 1309	2 shelves with 1 shelf lower wooden doors	IFC113S2	•	•
2	800 x 330 x 1309	2 shelves full wooden doors	IFC213S2	•	•

Description

3 shelves with 1 shelf

lower wooden doors 3 shelves with 2 shelf

lower wooden doors 3 shelves with full

3 shelves with 1 shelf lower wooden doors

3 shelves with 1 shelf lower wooden doors

and 2 shelf upper opaque glass doors 3 shelves 1 shelf lower wooden doors

and 2 shelf upper wooden doors

wooden doors

and 2 shelf clear glass doors

3 shelves

QS

Grp A

Code

IFBU17S3

IFC117S3

IFC217S3

IFC317S3

IFC1117S3

IFC1217S3

IFC1617S3

Bookcase

Combination 1

Combination 2

3 SHELF UNITS







Combination 1 Combination 2



Combination 3





Combination 4

Combination 5

 Available



Not Available

Combination

Bookcase

1

2

3

4

5

6

W x D x H (mm)

800 x 330 x 1725

INFINITY COMBINATION UNITS



Available Not Available

4 SHELF UNITS

4 shelf units must be secured to the wall.























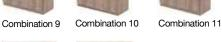












	1130
100	19134
1,215	170
BATTA	33 131
200	

Combination 12 Combination 13

Combination	W x D x H (mm)	Description	Code	QS	Grp A
Bookcase	800 x 330 x 2141	4 shelves	IFBU21S4	•	•
1	800 x 330 x 2141	4 shelves with 1 shelf lower wooden doors	IFC121S4	•	•
2	800 x 330 x 2141	4 shelves with 2 shelves lower wooden doors	IFC221S4	•	•
3	800 x 330 x 2141	4 shelves with 3 shelves lower wooden doors	IFC321S4	•	•
4	800 x 330 x 2141	4 shelves with full wooden doors	IFC421S4	•	•
5	800 x 330 x 2141	4 shelves with 1 shelf lower and 2 shelf upper wooden doors	IFC1321S4	•	•
6	800 x 330 x 2141	4 shelves with 1 shelf lower wooden doors and 2 shelf upper clear glass doors	IFC1421S4	•	•
7	800 x 330 x 2141	4 shelves with 1 shelf lower wooden doors and 3 shelf clear glass doors	IFC1521S4	•	•
8	800 x 330 x 2141	4 shelves with 1 shelf lower wooden doors and 2 shelf upper opaque doors	IFC1621S4	•	•
9	800 x 330 x 2141	4 shelves with 1 shelf lower wooden doors and 3 shelf upper opaque doors	IFC1721S4	•	•
10	800 x 330 x 2141	4 shelves with 1 shelf lower wooden doors and 3 shelf upper wooden doors	IFC1921S4	•	•
11	800 x 330 x 2141	4 shelves with 2 shelf lower wooden doors and 2 shelf upper clear glass doors	IFC2021S4	•	•
12	800 x 330 x 2141	4 shelves with 2 shelf lower wooden doors and 2 shelf upper opaque glass doors	IFC2121S4	•	•
13	800 x 330 x 2141	4 shelves with 2 shelf lower wooden doors and 2 shelf upper wooden doors	IFC2221S4	•	•

Available

Not Available



Bunns Bank | Attleborough Norfolk | NR17 1QD T: 01953 453830 | E: sales@leeandplumpton.co.uk

leeandplumpton.co.uk



January 2020

E&OE January 2020

